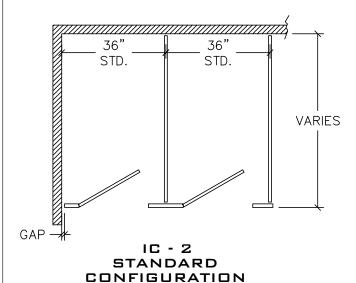
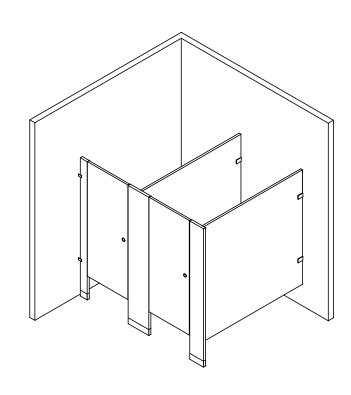
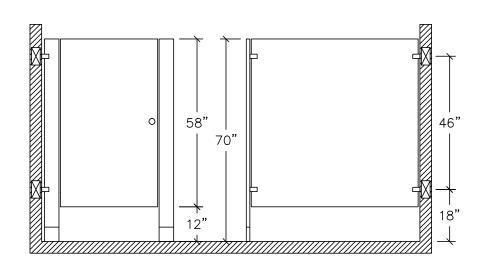
POWDER COATED STEEL FLOOR ANCHORED 2.7







FRONT & SIDE ELEVATION

BLOCKING IN WALL BY OTHERS

REV 12/13



POWDER COATED STEEL FLOOR MOUNTED NOT TO SCALE